

LK-1903S

Computer-controlled, High-speed, Lockstitch, Button Machine



Good Value Models with JUKI Quality and Friendly to Operators



Computer-controlled, High-speed, Lockstitch, Button Machine

LK-19035

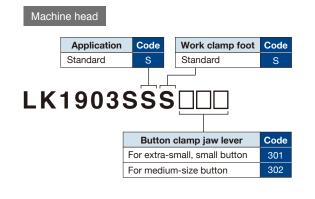
■ SPECIFICATIONS

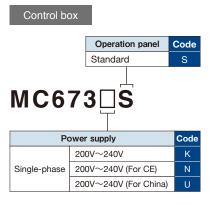
Model name	LK-1903S-SS		
Application	Standard		
Max. sewing speed	2,700sti/min*		
Button size	Type: Round-shaped, flat button (2-holed, 4-holed) Size: φ8~φ32mm 301: φ8~φ20 302: φ10~φ20 OPTION: φ15~φ32		
Lubrication	Semi-dry head (Hook: minute-quantity lubrication)		
Stitch length	0.1~10mm (0.1mm step)		
Needle bar stroke	45.7mm		
Lift of the work clamp foot	Max.13mm		
Auto-lifter	Provided as standard (stepping motor type)		
Needle thread tension	Spring type dial thread tension controller		
Needle (at the time of delivery)	DP×17 (#14)		
Hook	Standard shuttle hook		
Number of stitches that can be stored in memory	Max. 20,000 stitches		
Number of standard patterns	50 patterns		
Number of data that can be input	200 patterns		
Enlarging/Reducing facility	20~200% (1% step), Pattern enlargement/reduction can be done by increasing/decreasing the stitch length		
Memory medium	Internal-organs memory		
Bobbin thread counter	Provided as standard (up/down method)		
Lubricating oil	JUKI New Defrix Oil No.2 (equivalent to ISO VG32)		
Sewing machine motor	Compact AC servomotor (direct-drive system)		
Power supply / Power consumption	Single-phase 200~240V / 250VA		
Weight	Machine head (include motor) 42kg, Control box 5.1kg		

^{*&}quot;sti/min" stands for "Stiches per Minute"

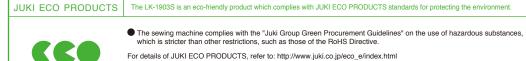
WHEN YOU PLACE ORDERS

Please note when placing orders, that the model name should be written as follows:





● To order, please contact your nearest JUKI distributor.



For details of JUKI ECO PHODUCI'S, refer to: http://www.juki.co.jp/eco_e/index.html

*The RoHS Directive is an EU Directive limiting the use of 6 hazardous substances (lead, hexavalent chromium, mercury, cadmium, PBB and PBDE)
in electrical and electronic equipment. The Juki Green Procurement Guideline is the voluntarily established criteria to eliminate not only
the aforementioned six substances, but also other ones which also adversely affect the environment.



Registered Organization: JUKI CORPORATION Head Office The Scope of the Registration: The activities of research, development, design, sales, distribution, and maintenance services of industrial sewing machines, household sewing machines and industrial robots, etc., including sales and



2-11-1, TSURUMAKI, TAMA-SHI, TOKYO 206-8551, JAPAN PHONE: (81) 42-357-2370 FAX: (81) 42-357-2274 http://www.juki.com

- * Specifications and appearance are subject to change without prior notice for improvement.
- * Read the instruction manual before putting the machine into service to ensure safety.
- * This catalogue prints with environment-friendly soyink on recycle paper.

* Paper from responsible sources FSC™ C001712



LK-1903S

Computer-controlled, High-speed, Lockstitch. Button Machine

JUKI Simple Series sewing machine LK-1903S has been designed to have simplified and narrowed down capabilities that are essentially required to produce JUKI's established seam quality. In addition, it supports the operator with the voice guidance system to improve work efficiency.



JUKI's established quality is achieved with simplified functions

Higher productivity

The machine's starting, stopping, thread-trimming, up and down of button clamp jaw lever and the jump speeds have reducing to total cycle time.

Higher flexibility

- This sewing machine quickly carries out sewing of various kinds of sewing patterns.
- The machine is provided as standard with 50 different sewing patterns. The machine permits easy changeover of sewing patterns for effortless execution of an inexhaustible range of sewing specifications.
- The LK-1903S is also able to sew buttons using the same data used for the LK-1903 (Data in EP-ROM are enabled by conversion).

(A)

8-8-8

0

3 4

3.4

2.5

0

Standard operation panel (new model)

■ Voice guidance for the operator

This sewing machine is provided as standard with the voice-guidance system with clock function. This voice guidance can be used for the purpose of production support such as giving the operator information about the number of pieces produced, work progress management and the operation rate of sewing machine, though the initial setting is required.





- Distance between holes in a button data contained in a pattern number can be changed with ease by means of the pattern enlargement / reduction function. This operation can be done by entering the scale ratio through the operation panel.
- Standard sewing patterns(P1 to P200) can be assigned to pattern keys P1 to P50. Any of the sewing patterns assigned to the P1 to P25 pattern keys can be activated with a touch of the corresponding key. This means that workability is improved by assigning 25 sewing patterns that are most frequently used to those pattern keys.
- As many as 99 different cycle sewing patterns, each of which combines a maximum of 99 different sewing patterns, can be stored in the memory.
- The operation panel is provided as standard with a USB port. This means that the sewing machine data management and software updating can be carried out with ease by means of the USB port.

Improved operability

■Auto-lifter mechanism utilizing a system.



- The machine is provided as standard with auto-lifter that uses a stepping-motor system. This helps reduce operator fatique
- The work clamp foot lift can be set to a maximum of 13mm.

■ LED light (light quantity in five levels + light-out function)



The LED light that illuminates the needle entry area is provided as standard. The LED light is provided with the six-step changeover switch to control its brightness and light-out.

■ Excellent responsiveness promises comfortable work



The direct-drive system that directly connects the compact AC servomotor to the main shaft of the sewing machine has been adopted. This system enables quick startup and promises increased stopping accuracy, thereby contributing to improved responsiveness.

TABLE OF THE SEWING PATTERNS



8-8

10-10

(*)

16.43

17

MODELS	CL	ASSIF	IED BY	BUTTO	N SI	ZE	S			
Model name			LK-1903S-301			LK-1903S-301		LK-1903S-302		
Button size			For extra-small button			For small button (accessory)		For medium-size button		
Outside diameter that can be adjusted (mm)		φ8~φ9	φ9~φ10 φ10~φ15		þ15	φ10~φ20		φ10~φ20		
Sewing size Length (Y)		th (Y)	0~2.5	0~3.0 0~3.5		.5	0~3.5		0~4.5	
(mm)	Width (X)		0~2.5	0~3.0 0~3.5		.5	0~3.5		0~4.5	
	Thickness (mm)		1.7 (2.2)		1.7 (2.2) (2.7) (0.9)	(2.2) (2.7)		2.0 (2.2) (2.7)		
Button clamp jaw lever (combination)			M	A 71 E 0 0 7 0	DD	G G	14148852	K	14149058	L
			MAZ158070BB		F	(MAZ155070B0)	В		В	
	Part No.	Right	(MAZ158070BA)			_	(MAZ155070B0)	С	(MAZ155070B0) (MAZ156070B0)	С
					_	, ,,,		(IVIAZ 130070BU)	+	
						_	(B25553720A0)	-		<u> </u>
		Left				G	14148951	K	14149157	L
			(MAZ158080BA)			F	(MAZ155080B0)	В	(MAZ155080B0)	В
		Lon	_		-	(MAZ156080B0)	C	(MAZ156080B0)	С	
			_		-	(B25573720A0)	-	_	-	
Needle hole guide (mm)			1.6 (1.8)			(1.6) (1.8) (1.1)		1.6		
φB φC A	В		φ2.8			(ф3.5)		ф3.5		
	С		φ1.6			(φ1.6)		ф2.0		
	Part No.		MAZ15801000			(MAZ15501000)		MAZ15601000		
			(14149900)			(14149603)				
			_			(D2426284Y00)				
Feed plate		MAZ15502000 (□8.5)			MAZ15502000 (□8.5)		MAZ15602000 (□10)			

Parts shown in parentheses () are optional. *: Engraved marker

OPTION

Option	
For large button	
φ15~φ32	
0~6.5	
0~6.5	
2.7 (3.2)	
	*
MAZ157070BB	D
(MAZ157070BA)	Е
_	_
_	_
MAZ157080BB	D
(MAZ157080BA)	Е
_	_
_	_
1.4	
φ3.5	
φ2.0	
MAZ15701000	
MAZ15702000 (□12.5))

Model name	Option			
Button type	For shank button			
Max. sewing speed	1,500sti/min			
Button configuration	Outside diameter Diameter of hole in button Position of hole in button	φ8~φ20 φ1.5 or more		
Configuration of shank	1 3 5	A (mm) tin Max 4 9 3 8 - 7		
Pattern No.	18, 19, 20, 21	, 22		

Optional part for shank button

Part No.	Name of part
14146054	Pick-up device complete
D1401M1YC0A	Needle bar (for TQ×1)
MAZ160170A0	Wiper (asm.)
40015434	Moving plate link A
14148209	Bushing
SL6030892TN (2 pcs.)	Screw
MAZ16015000	Button support link
SD0640321TP	Hinge screw
40010103	Connecting link
SL6040892TN (2 pcs.)	Screw
MAZ16021000	Needle hole guide
MTQ300B1400	Needle TQx3 #14